

INCRETE SPRAY-DECK

Textured Overlay System







REJUVENATES OLD CONCRETE


SLIP-RESISTANT SURFACE

ECONOMICAL COVER-UP

EASY TO MAINTAIN

VARIETY OF TEXTURES & FINISHES


35 STANDARD COLORS, CUSTOM COLORS AVAILABLE



THE ECONOMICAL SOLUTION

THE PERFECT COVER-UP FOR OLD AND UNSIGHTLY CONCRETE

Increte Spray-Deck is the cost-effective and easy way to create a colorful, textured surface over unattractive or dull, structurally-sound concrete without the mess and expense of full removal. This spray-on overlayment is durable and easy to maintain and has the look of brand new concrete. With unlimited color choices, Increte Spray-Deck will restore the look of areas such as pool decks, driveways, patios, lanais, walkways, entryways, and more. At 6000 psi, Increte Spray-Deck is resistant to abrasion and perfect for high traffic areas where a decorative finish is desired.








Increte Spray-Deck brings new life to dull or worn concrete. Color and interesting textures can be created on plain surfaces, either horizontal or vertical. The highly textured surface is slip resistant and a sealed finish helps prevent staining. Easy to clean and maintain, it also stands up to cold winters as well as hot summer sun.





Ideal for: Driveways | Walkways | Entryways | Patios | Pool Decks | And more!

AN ENGINEERED SYSTEMS APPROACH

| PRODUCT | DESCRIPTION | QUANTITY | COVERAGE |
|-------------------------------------|--|---|--|
| INCRETE SPRAY-DECK GROUT* | A pre-blended overlayment used to cover and decorate cementitious surfaces. Available in 5 standard colors. | 50 lb (22.7 kg) | 75-150 ft² (7-14 m²) |
| INCRETE SPRAY-DECK RESIN | An acrylic emulsion used with INCRETE SPRAY- DECK GROUT to increase bond strength and overall durability. | 1 gal (3.8 L) 5 gal (18.9 L) | 150-200 ft ² (14-18 m ²) 750-1,000 ft ² (70-93 m ²) |
| INCRETE CONCRETE STAIN SEALER | An acrylic-based concrete stain and sealer available in a variety of colors. Available in solvent-based, solvent-based low VOC and water-based formulas. | 1 gal (3.8 <i>L</i>) 5 gal (18.9 <i>L</i>) | 125-200 ft ² (11-18 m ²) 625-1,000 ft ² (58-93 m ²) |

^{*} Single Component Spray Deck Grout also available.

COLOR COMBINATIONS

35 standard colors result in hundreds of possible shade combinations. This printed color chart is for reference purposes only. Euclid Chemical recommends choosing colors from actual test samples.



NOTE: This printed color chart is for reference purposes only. Euclid Chemical recommends choosing colors from actual test samples.

BD02 Increte Spray Deck © 2022 The Euclid Chemical Company. This material is provided for informational purposes only. The Euclid Chemical Company expressly disclaims any liability relating to the use of this material. Nothing stated herein shall give rise to or constitute any warranty by The Euclid Chemical Company, express or implied, including but not limited to any implied warranty of merchantability or fitness for a particular purpose. The information provided in this material is not intended to be all inclusive, as the manner in which any product is used or handled may involve other or additional considerations that are not addressed herein.



1611 Gunn Highway Odessa, FL 33556 t 1-800-752-4626